Ricoh @Remote Remote Management System Collect Real-time Data, Remotely





Ricoh @Remote

When You Have All the Facts, You Can Make Intelligent Decisions

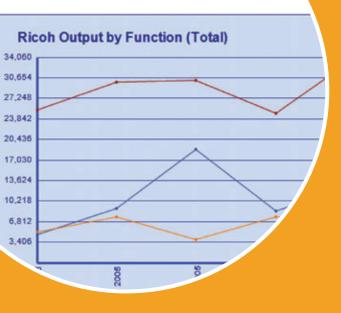
Wouldn't you like to know how all your networked printers and MFPs were being utilized? With the RICOH® @Remote networked appliance, you can do that and more. Track device usage with pinpoint accuracy, see what systems you're using too much or too little, and identify opportunities to reduce supply costs—all of which enable optimized fleet management and reduced running costs.

Put the Information to Use

@Remote collects usage data from all your networked printers and MFPs (across LAN or WAN) and then automatically transmits this information using secure communication capabilities—directly to our data center. The data is then processed to generate fleet utilization reports and can be used to generate Meter Billing. To ensure you get the most out of those reports, a sales professional can review them and assist you in creating an ongoing strategy to maximize utilization and reduce your overall costs.

	Jul 2005	Aug 2005	Sep 20.	
9,060	18,800	8,595	12,915	
29,930	30,160	24,840	34,060	
7,585	3,855	7,615	7,595	
16.575	52.815	41.050	54.570	

Fleet utilization reporting displays data tables and graphs the data for you.





SmartSecureMonitorNetworked

Process Raw Data for Increased Profit

Efficiently oversee and manage your fleet more effectively using the valuable information provided by your networked printers and MFPs. @Remote creates highly-detailed usage reports so you can gain more insight and accurate knowledge of usage.

- Review detailed information for black-and-white and full-color usage on your network printers and MFPs, to make better choices when it comes to overall management
- Examine print, copy and/or fax volumes by device to determine which devices are under- or over-utilized, permitting reallocation of resources for optimal device placement

Eliminate the Hassle of Manual Meter Reading

@Remote technology eliminates the need for manual meter reading by automatically providing accurate information from your fleet without user intervention.

- Automatically report transmit invoices and meter counts at a scheduled time
- Eliminate errors and reduce time associated with manual reading

Security in an "At-Risk" Environment


Ricoh engineered @Remote with the understanding of real concerns regarding network and information protection.

- High-level data integrity using a secure communication path—similar to the type of security used for online banking
- Three outbound secure communication choices—HTTPS, PSTN or e-mail—designed to meet virtually any security requirement
- Complete automation, including set-up and installation with no on-site support required by IT professionals
- Information Technology Security Certification—Common Criteria / ISO15408 is pending


Just the Beginning

We're committed to helping you achieve the goals set for reducing overall total cost of ownership, optimizing fleet management and ultimately increasing employee productivity.

In the near future, @Remote technology will support additional service-related functionality, including a predictive toner monitoring, automated service-call notification, remote firmware upgrades and device adjustment. With Ricoh, you gain an experienced business partner with the expertise to assist you in the design and implementation of a device management strategy that serves your needs today, tomorrow and beyond.



Monitor aspects of fleet usage with @Remote's ability to extract highly detailed device information that is easy to interpret.



Review device population, volumes, usage trending by vendor, network segment location or each individual device level

Ricoh @Remote Specifications

Equipment Type Remote Communication
Gate Type BN1
(Network Type)

Configuration Desktop "PC"-Type Appliance

Connection Required to Network or MFP / LP

Ethernet or Direct Connection via Serial Cable

Interfaces
Two Ethernet interfaces:
(1) 10/100Base-T for Technician and
(1) 10/100Base-T for General use

(1) RS-485 - half duplex serial port
* PSTN: (1) Line-in x (1) Line-out

* PSTN: (1) Line-in x (1) Lir with Fax-Tel Switch ITU-T V.34 (33.6kbps)

Platform / Software Linux / Monta Vista Linux MVL PE2.1/MIPS & Application

Web Server Apache: HTTP/1.3.27 Conformity
SSL Open SSL 0.9.6m

SSL Processor Type / Speed

Modem

Memory

MIPS RISC CPU / 200MHz

Flash ROM 4MB / RAM 32MB /

SD Card 32MB

Displays(3) LEDs one each for Power,
System Error and

Communication Error

Protocols TCP/IP, SNMP, HTTPS, SOAP, SMTP, DHCP

Maximum Number of Devices to be Monitored per Communication Gate

Battery

Self- Diagnostics

Environment

 500 Networked Devices, including 5 direct-connect devices as described below

 Up to 5 Ricoh non-networked devices may be connected via RS 485 Serial Cables to a max.of 50 meters

Meters Acquired
and Reported
Ricoh Devices- Print, Copy,
Fax and Scan1

Legacy and Non-Ricoh Devices - Print Meter1

Linux / Monta Vista Linux MVL PE2.1/MIPS & Application

Yes - power on self-test 50~89.6 degrees F, 15~80% Relative Humidity

Power Source /
Consumption 120V, 50/60Hz / 20W or less
DC Resistance 350W

Dimensions W 7.99" / D 5.7" / H 1.2"

EDP Codes 429500 * 429503

Package Includes: RC Gat

RC Gate, Stand, AC Adapter and Power Cable, Setup Guide, NIC Cable, (1) 8.2' RS 485 Serial cable, (1) 15' telephone cord in

BM-1 version only 1.3 pounds or less

* 1.5 pounds or less

Option Wireless LAN Card

(Enables wireless LAN communication)

429507

Wireless LAN Card Kit Includes:

Weight

EDP Code

(2) PCMCIA Type II Interfaces (1) IEEE 802.11b Wireless

LAN Card

Security Certification ISO15408 Common Criteria Information Technology Security Certification pending²

* Remote Communication Gate
Type BM1 (Network plus Modem)

1 Information varies based on device compatibility.

2 ISO15408 Common Criteria Information Technology Security Certification pending

Patent Pending

Specifications and external appearance are subject to change without notice.

